PRESS TO EXIT BUTTON

Feature

- 1. Two-color LED indicates the state to open the door
- 2. Two groups outputs of relay, selectable NC / NO
- 3. Two output modes, locked or timer mode
- 4. Wide Power Input DC12 ~ 24V
- 5. High-quality stainless steel panels

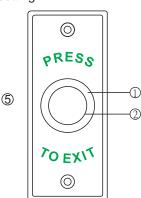
■ Function Explaination

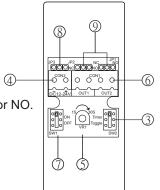
- 1 Two-color LED window Indicates the output state, in accordance with paragraph ⑦ setting.
- Pressure buttons Press the button to change the output state
- 3 Output mode selection switch (SW2) Set to the Toggle, the unit for the lock mode. Set to the Timer, the unit for the timer mode. *Time setting method refer to paragraph
- 4 Power input terminals Input DC12 ~ 24V Power supply
- ⑤ Timing Mode time setting (VR1): Adjustable output time from 1 sec -30 sec
- **©** Two groups of relay output terminals Direct control of electric locks (maximum load 30VDC/2A) Button can also be used as door contact output.
- Panel Indicator Output Select (SW1) OFF = red, turn green after the trigger. ON = green, turn red after the trigger.
- ® Buzzer Output Control (JP3) Built-in buzzer selectable pull-up ON / OFF
- The two groups can be selected for the relay output NC or NO.

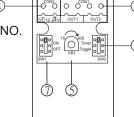
Specifications

- 1. Power Supply: DC12 ~ 24V / 200mA
- 2. Power consumption: 1W max.
- 3. Output contact load: 2A/30VDC or 0.5A/125VAC
- 4. Dimension: 43W x 115H x 32Dmm
- 5. Weight: 90g

FORTESSA distributed by CHALLENGER SECURITY PRODUCTS 10 Sandersons Wav. Blackpool, FY4 4NB Tel: 01253 791888 Fax: 01253 791887 Email: enquiries.challenger@adivision.co.uk Website: www.challenger.co.uk













PRESS TO EXIT BUTTON

FORTESSA

Feature

- 1. Two-color LED indicates the state to open the door
- 2. Two groups outputs of relay, selectable NC / NO
- 3. Two output modes, locked or timer mode
- 4. Wide Power Input DC12 ~ 24V
- 5. High-quality stainless steel panels

■ Function Explaination

- 1 Two-color LED window Indicates the output state, in accordance with paragraph ⑦ setting.
- (2) Pressure buttons Press the button to change the output state
- 3 Output mode selection switch (SW2) Set to the Togale, the unit for the lock mode. Set to the Timer, the unit for the timer mode. *Time setting method refer to paragraph
- 4 Power input terminals Input DC12 ~ 24V Power supply
- ⑤ Timing Mode time setting (VR1): Adjustable output time from 1 sec -30 sec
- **6** Two groups of relay output terminals Direct control of electric locks (maximum load 30VDC/2A) Button can also be used as door contact output.
- (7) Panel Indicator Output Select (SW1) OFF = red, turn green after the trigger. ON = green, turn red after the trigger.
- ® Buzzer Output Control (JP3) Built-in buzzer selectable pull-up ON / OFF
- The two groups can be selected for the relay output NC or NO.

Specifications

- 1. Power Supply: DC12 ~ 24V / 200mA
- 2. Power consumption: 1W max.
- 3. Output contact load: 2A/30VDC or 0.5A/125VAC
- 4. Dimension: 43W x 115H x 32Dmm
- 5. Weight: 90g

FORTESSA distributed by CHALLENGER SECURITY PRODUCTS 10 Sandersons Wav. Blackpool, FY4 4NB Tel: 01253 791888 Fax: 01253 791887

Email: enquiries.challenger@adivision.co.uk

Website: www.challenger.co.uk

